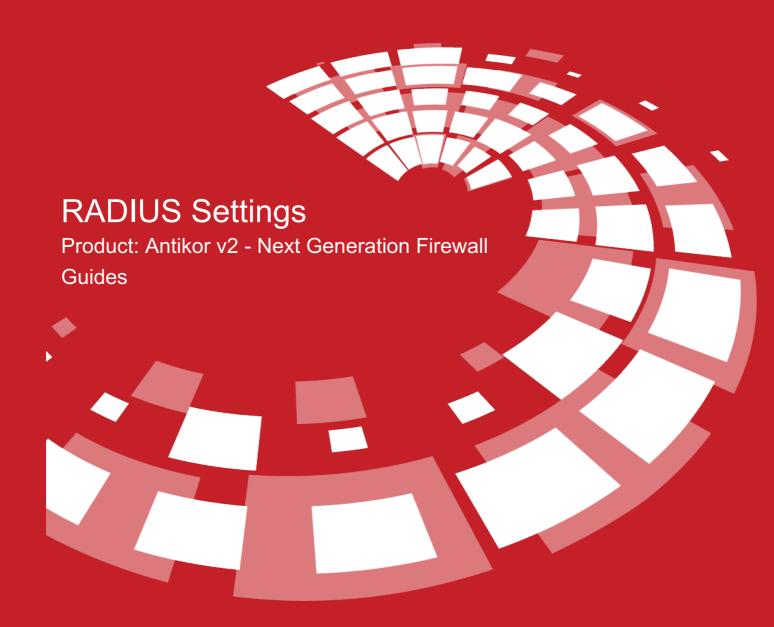
epati



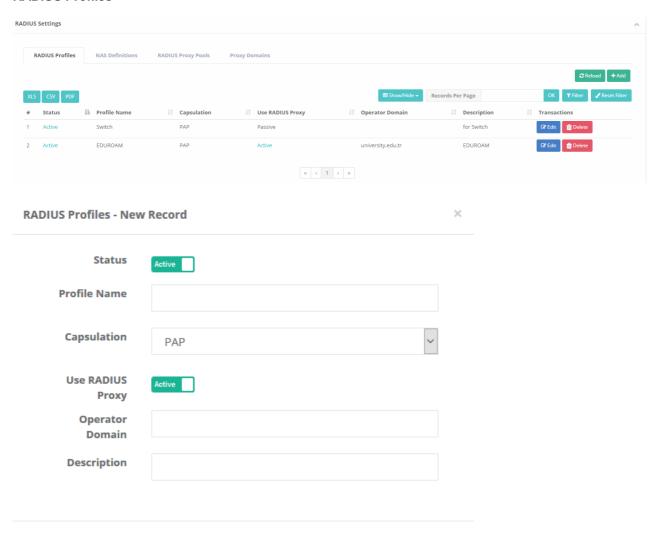




RADIUS Settings

RADIUS (Remote Authentication Dial in User Service) is a protocol designed to allow users to access networks through AAA, which means authentication, authorization, and accounting.

RADIUS Profiles

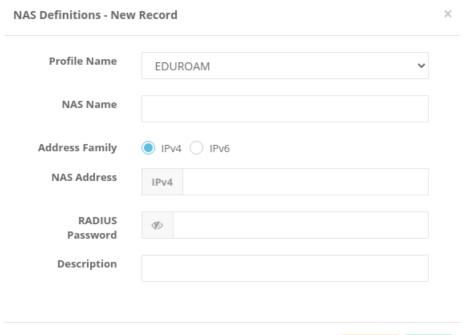


FIELD	DESCRIPTION
Status	Select status of the record. (Active or Passive)
Profile Name	Enter RADIUS profile name.
Capsulation	Choose a Capsulation. (PAP or EAP-TTLS/PAP)
Use RADIUS Proxy	Select whether the RADIUS proxy is active or passive.
Operator Domain	Enter operator domain.
Description	Enter description.

NAS Definitions



This is the field where IP addresses of owned Access Points and Ulakbim Radius serves are entered. The password provided by Ulakbim to your agency must be entered in this field.

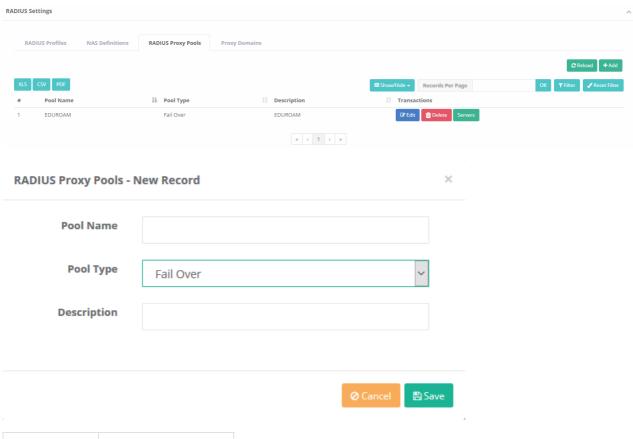




FIELD	DESCRIPTION
Profile Name	Choose a RADIUS profile.
NAS Name	Enter NAS name.
Address Family	Select an IP Address Family(IPv4 or IPv6).
NAS Address	Enter NAS address.
RADIUS Password	Enter Radius password.
Description	Enter description.

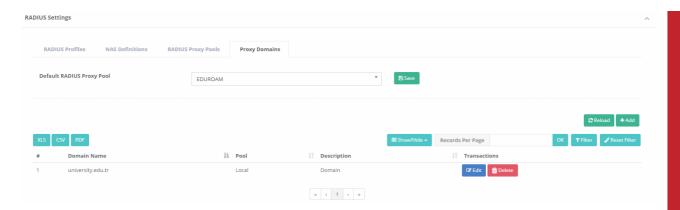
RADIUS Proxy Pools

Ulakbim requires setting the pool type settings to Fail Over. This is a default setting for AntiKor.

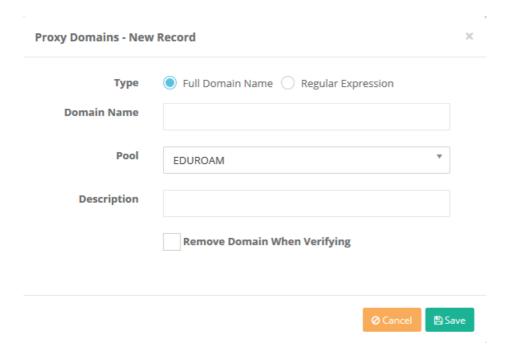


FIELD	DESCRIPTION
Pool Name	Enter name of Pool.
Pool Type	Choose type of Pool
Description	Enter description.

Proxy Domains



This is the section where owned domains are entered. Domain name to be notified to Ulakbim must be entered in this section.



FIELD	DESCRIPTION
Domain Name	Enter Domain Name.
Pool	Choose Pool.
Description	Enter description.

ePati Cyber Security Technologies Inc.

Mersin Universitesi Ciftlikkoy Kampusu Teknopark Idari Binasi Kat: 4 No: 411 Zip Code: 33343 Yenisehir / MERSIN / TURKIYE



